

## RT 100 T ALU

Solid carbide spiral-flute deep hole drills for wet machining of aluminium with Si content 3% and more





# **EXCLUSIVE LINE®**

# RT 100 T ALU – Technic and advantages

Guhring has developed the spiralflute deep hole drill RT 100 T ALU especially for the production of deep holes in aluminium materials. The drill is available as a special tool with immediate effect.

In addition to the correct choice of carbide suitable for the machining of aluminium. Guhring has paid special attention to the cutting edge geometry and the flute form when developing the RT 100 T ALU. They offer the following special features:

### Spiral flutes with 15° rake angle and improved surface quality



The flute design with a rake angle of 15° ensures a considerably shorter chip travel. In addition, the high surface quality of the flute offers the chips low friction resistance. The RT 100 T ALU evacuates the optimally formed chips efficiently from deep holes without problem.

#### Application example cylinderhead

A typical field of application for aluminium materials is the automotive industry and especially engine manufacture. When machining a cylinderhead the spiral-flute deep hole drill RT 100 T ALU's level of performance is impressive:

- drilling the main oil gallery
- Ø 6.95 mm. drilling depth 2 x 210 mm
- · drilling from both sides
- $v_c = 110 \text{ m/min.}$
- $V_f = 1500 \text{ mm/min.}$
- p = 50 bar (soluble oil)
- tool life: 500 m

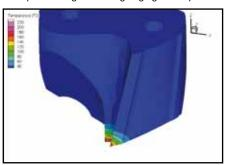


### Optimised cutting edge geometry for the machining of aluminium

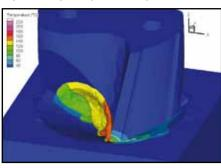
The cutting edge geometry of the spiral-flute deep hole drill RT 100 T ALU is optimised to produce chips that can be evacuated from deep holes as easily as possible.



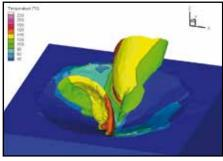
The special design of cutting edge geometry...



... provides optimally formed chips...



... and quick chip evacuation.



### The procedure for machining aluminium

To achieve optimal machining results in the production of deep holes with the RT 100T Alu particularly when piloting on radii and/or uneven surface, we recommend the following machining steps:

- Milling of flat, i. e. with Guhring Ratio end mill RF 100 U incl. centre cutting. The flat must be at right angles to the entry of the drilling operation.
- 2. Producing a cylindrical pilot hole (tolerance F9) with a minimum drilling depth of 1xD (up to 3xD). We recommend our Ratio drill RT 100 U. Thanks to its point angle of 140° and its Ø-tolerance m7 it is ideally suited for this machining step.
- 3. Entering the spiral-flute deep hole drill RT 100T Alu in the pilot hole with a speed of appr. 300 rev./min and a feed rate of appr. 500 mm/min.
- 4. Setting the cooling lubricant pressure and speed.
- 5. Due to the relatively high cutting speeds we recommend, especially for the machining of aluminium, to increase the cutting speed in several steps to the end value, i.e. with the program specification f<sub>Lin</sub>, until reaching a drilling depth of 5xD.
- 6. Continuous drilling to full drilling depth without pecking cycle.
- 7. For through holes with oblique exit reduce the feed rate v<sub>f</sub> appr. 1 mm prior to break-through by 40%.
- 8. Upon reaching the drilling depth switch off speed and cooling lubricant, withdraw with rapid feed rate.



All deep hole drills must be guided during pilot drilling. Deep hole drills must never operate at full speed unsupported.

# **EXCLUSIVELINE®**

#### **RT 100 T ALU** special tools for the wet machining of aluminium

GUI	IRING	RT 100 T 🗀 Inc	quiry 🗆 (	Order b	y fax: +49 74 31	17-21 279
Guhring oHG P.O. Box 10 02 47 ⋅ D-72423 Albstadt Herderstr. 50-54 ⋅ D-72458 Albstadt Telephone: +49 74 31 17-0 Fax: +49 74 31 17-21 279 www.guehring.de		Customer number		New cust.	RFQ/P.O. Number	
		Company			Contact	
Contact name		Street			Postcode	
		Telephone		Fax		
		Date		Signature		
☐ repeat order:			lirst order  ug to attached drawing			ed drawing
Ø nom. 3.0 up to 14.0 mm					Attention: pile	ot hole required!
max. drilling depth 30 x D, max. length 370 mm						
15°						<u> </u>
σ						
	l <sub>3</sub>			12		<b>1</b>
		-     -	Ιı			
<b>→</b>						
Please enter data or dimensions. Required for either tool or workpiece.						
riease en	Ø nom. d <sub>1</sub> (mm) h		3.014.0 mm	iece.		
Tool	Total length l <sub>1</sub> (mm)		max. 370 mm			
	Flute length I <sub>2</sub> (mm)		111ax. 370 111111			
	Shank length I <sub>3</sub> (mm)					
	Ø shank d <sub>2</sub> (mm) h					
	Clamping (HA shank recommended)					
Workpiece	Aluminium with 3% Si content					
	Description					
	Tolerance on Ø					
	Drilling depth					
	Surface finish					
Machine	Conv. machine tools / deep hole drilling machines					
	Vertical / horizontal					
	Soluble oil / neat oil					
	Pressure in bar (min. 40 bar)					
	Pilot hole					



#### **Gühring KG**

P.O.Box 10 02 47 · D-72423 Albstadt Herderstr. 50 - 54 · D-72458 Albstadt Telephone: +49743117-0 · www.guehring.de

